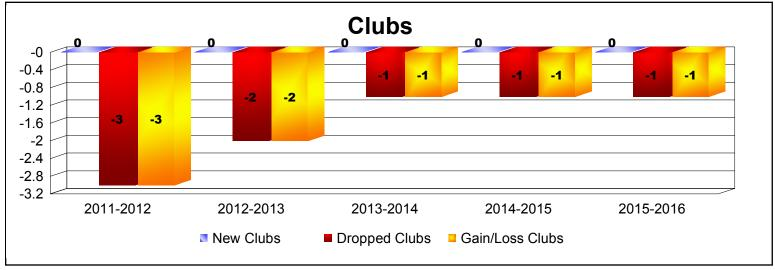
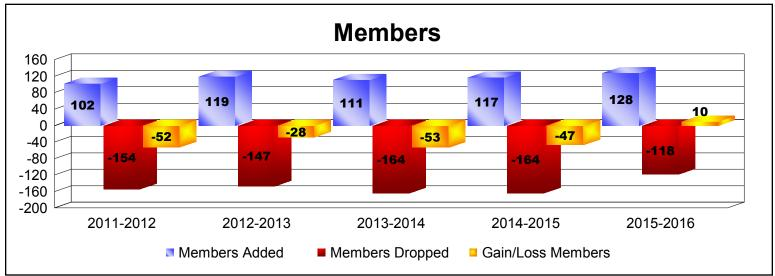
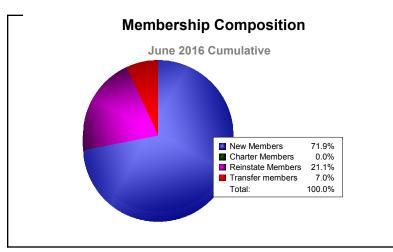
District 11 B2

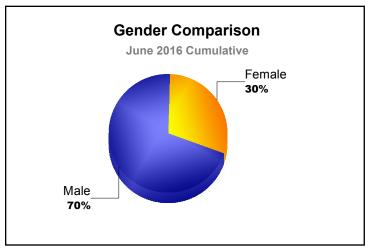
As of June 2016 Cumulative

Year	New Clubs	Dropped Clubs	Gain/ Loss Clubs	New Members	Charter Members	Reinstate Members	Transfer Members	Total Member Added	Total Members Dropped	Gain/ Loss Members
2011-2012	0	-3	-3	82	0	12	8	102	-154	-52
2012-2013	0	-2	-2	107	0	6	6	119	-147	-28
2013-2014	0	-1	-1	98	0	9	4	111	-164	-53
2014-2015	0	-1	-1	105	1	7	4	117	-164	-47
2015-2016	0	-1	-1	92	0	27	9	128	-118	10
Average	0	-2	-2	97	0	12	6	115	-149	-34









MBR0065 Page 1 of 1 9/15/2016 10:41:13AM